Charter Authorizer Annual Report

2023-2024 School Year

Springville Community Academy





November 19, 2024

Table of Contents

Purpose	3
Introduction	4
Overview of Springville Community Academy	4-5
Assessments	5-7
Student Growth and Improvement	7
Attendance Rates	8
Student Enrollment Data	8
Authorizer Status Summary	9
Authorizer Decision Making Body	9
Springville Community Academy Board	9
Authorizer Best Practice Compliance	9
Fees	9
Most Recent Audit of Authorized School	10

Purpose

The purpose of this Authorizer Compliance Report is to provide a snapshot of the benchmarks pursuant to <u>IC 20-24-9-1</u> and the required contents as set forth <u>by IC 20- 24-9-2</u>. Those items are included for the public's reference below:

IC 20-24-9-1Annual report to department

Sec. 1. (a) An authorizer that has established a charter school shall submit an annual report to the department and the state board for informational and research purposes. The authorizer shall make the annual report available on the authorizer's Internet web site.

(b) The department and state board shall make all annual reports submitted under subsection (a) available on the department's and state board's Internet web sites.

[Pre-2005 Elementary and Secondary Education Recodification Citation: 20-5.5-9-1.]

As added by P.L.1-2005, SEC.8. Amended by P.L.91-2011, SEC.21; P.L.33-2014, SEC.2; P.L.5-2015, SEC.45.

IC 20-24-9-2Annual report; contents

- Sec. 2. An annual report under this chapter must contain the following information:
 - (1) Results of statewide assessment program measures.
 - (2) Student growth and improvement data for each authorized school.
 - (3) Attendance rates for each authorized school. In the case of a virtual charter school, the virtual charter school must include the methodology used to determine attendance rate with the attendance rate.
 - (4) Graduation rates (if appropriate), including attainment of Indiana diplomas with a Core 40 designation and Indiana diplomas with Core 40 with academic honors designations for each authorized school.
 - (5) Student enrollment data for each authorized school, including the following:
 - (A) The number of students enrolled.
 - (B) The number of students expelled.
 - (6) Status of the authorizer's charter schools, identifying each of the authorizer's charter schools that are in the following categories:
 - (A) Approved but not yet open.
 - (B) Open and operating.
 - (C) Closed or having a charter that was not renewed, including:
 - (i) the year closed or not renewed; and
 - (ii) the reason for the closure or nonrenewal.
 - (7) Names of the authorizer's board members or ultimate decision making body.
 - (8) Evidence that the authorizer is in compliance with IC 20-24-2.2-1.5.
 - (9) A report summarizing the total amount of administrative fees collected by the authorizer and how the fees were expended, if applicable.
 - (10) Total amount of other fees or funds not included in the report under subdivision (9) received by the authorizer from a charter school and how the fees or funds were expended.
 - (11) The most recent audits for each authorized school submitted to the authorizer under IC 5-11-1-9.
 - (12) For a virtual charter school, the student engagement requirements or policies.

The information provided within this report is specific to Springville Community Academy. No other charters were authorized by the University of Southern Indiana during the 2023-2024 academic calendar.

Introduction

Charter Schools are independent, state funded, public schools that are open to all students. Students do not pay tuition to attend these schools. The purpose of charter schools as defined by <u>IC 20-24-2-1</u> is the following:

- (1) Serve the different learning styles and needs of public-school students.
- (2) Offer public school students appropriate and innovative choices.
- (3) Provide varied opportunities for professional educators.
- (4) Allow public schools freedom and flexibility in exchange for exceptional levels of accountability.
- (5) Provide parents, students, community members, and local entities with an expanded opportunity for involvement in the public school system.

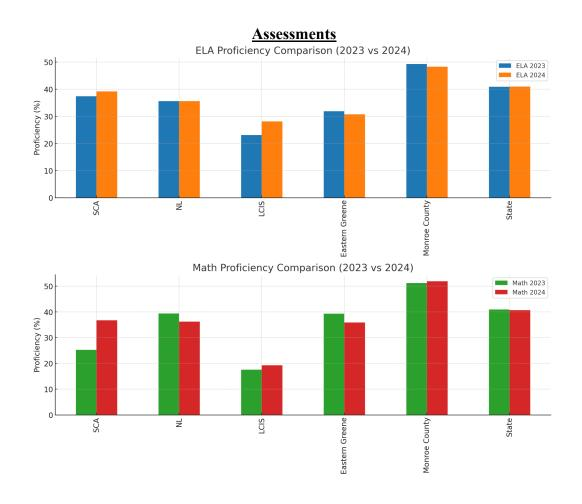
In Indiana, charter schools may be authorized by a limited number of entities, such as governing boards of a nonprofit college or university that provides a four (4) year educational program for which it awards a baccalaureate or more advanced degree, including all of the listed entities in IC 20-24-1-2.5(5). School Corporations under IC 20- 24-2.2-1.2(b) provides that a governing body of a school corporation can register with the state board for charter authority within the attendance area of the corporation as well.

Overview of Springville Community Academy

Springville Community Academy is a public charter school using place-based education to emphasize the opportunities right here in our rural community. The school provides education to students in grades Preschool-8th grade with opportunities for accountability while giving back to the community. Some of the highlights of the learning environment include:

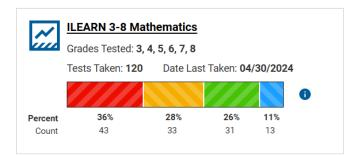
- Our Outdoors Tomorrow program is the perfect opportunity to help children discover the bigger ecological picture. Students will learn to be savvy in outdoor skills such as cooking, camping, fishing, and hunting.
- Weekly STEAM class challenges the students to build structures and engineer designs. STEM class is led by a licensed STEM instructor.
- Every student has their own portfolio that focuses on strengthening our students' character by combining community engagement and academic learning. Each student will have a record that documents not only their scholastic achievements, but how they've helped their community through projects.
- Students receive daily targeted instruction in every classroom. Teachers follow a schedule targeting standards identified through NWEA/ILearn during their W.I.N. (Whatever I Need) time each day.
- Instructional Assistants are scheduled in classrooms during W.I.N. time so that teachers can break the class into groups for a better learning experience.
- School-wide House system serves as a family-like environment and positive reinforcement to decrease bullying. Composed of both students and staff across multiple grades, students will retain their same house for the entire duration of their time at SCA. Through weekly house meetings, students will be given opportunities to develop leadership and communication skills while creating an inclusive environment.

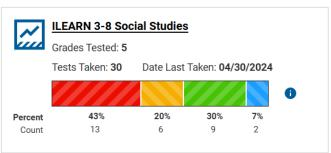
- The Six Pillars of Character are celebrated each week with a parade to showcase students who displayed one of the character traits.
- Middle School students participate in elective classes during their lunch period. Elective classes are staffed by community members. The elective classes include, Library, Personal Finance (all students required to take), Photography, Poultry (care for our live chickens), Jr. Workforce (students work during the lunch hour at the store next to the school), Theatre, Choir, Cadet Teaching, Forensics, and Travel (intro to different cultures and languages).

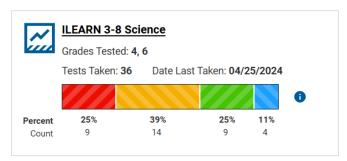


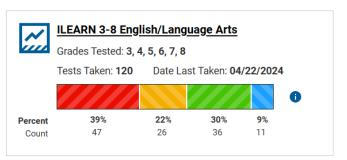
Assessments (continued)

SCA ELA	SCA ELA	NL ELA	NL ELA	LCIS ELA	LCIS ELA	Eastern	Eastern	Monroe
Proficiency	Proficiency	Proficiency	Proficiency	Proficiency	Proficiency	Greene ELA	Greene ELA	County ELA
2023	2024	2023	2024	2023	2024	2023	2024	2023
37.40%	39.20%	35.60%	35.60%	23.10%	28.10%	31.90%	30.70%	49.30%
SCA Math	SCA Math	NL Math	NL Math	LCIS Math	LCIS Math	Eastern	Eastern	Monroe
Proficiency	Proficiency	Proficiency	Proficiency	Proficiency	Proficiency	Greene Math	Greene Math	County Math
2023	2024	2023	2024	2023	2024	2023	2024	2023
25.20%	36.70%	39.40%	36.20%	17.50%	19.20%	39.30%	35.90%	51.20%









Assessment Name	\$	Test	Test Grade \$	Administration \$	Student Count	Average Score \$	Performance Distribution	Date Last Taken 🔷
业 IREAD-3	~	IREAD-3	3	IREAD-3 (Summer 2024)	7	446 🚺	Percent 43% 57% Count 3 4	05/16/2024
此 IREAD-3	~	IREAD-3	3	IREAD-3 (Spring 2024)	12	470 🕕	Percent 58% 42% Count 7 5	03/05/2024
■ IREAD-3 Grade 2	~	IREAD-3	2	IREAD-3 Grade 2 (Spring 2024)	14	421 🕦	Percent 36% 36% 29% Count 5 5 4	03/04/2024

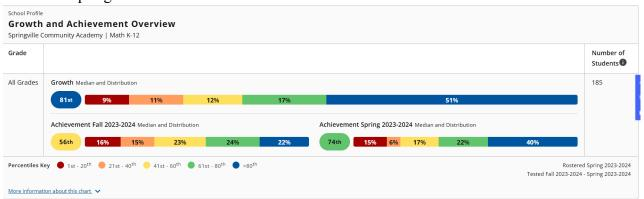
^{*}Seventy-five percent of SCA third graders passed I-Read 3 after the summer re-take.

I AM Assessment

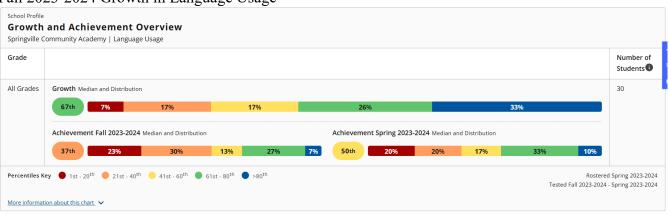
	Assessment Name		Test			Administration \$	Student Count	Average Score	Performance Distribution	Date Last Taken ♦	
₹	LAM Grade 7 Mathematics Test	~	I AM		7	I AM (Spring 2024)	1	n/a	Percent 100% Count 1	04/12/2024	
₹	LAM Grade 6 Mathematics Test	~	I AM		6	I AM (Spring 2024)	1	n/a	Percent 100% Count 1	04/04/2024	
₹	LAM Grade 5 Mathematics Test	~	I AM		5	I AM (Spring 2024)	1	n/a	Percent 100% Count 1	04/02/2024	
₹	LAM Grade 4 Mathematics Test	~	I AM		4	I AM (Spring 2024)	1	n/a	Percent 100% Count 1	04/02/2024	
	Assessment Name	\$	Test	\$	Test Grade 🔷	Administration \$	Student Count	Average Score 🌲	Performance Distribution	Date Last Taken 🕏	
业	1					I AM (Spring			(0.4/00/0004	
	I AM Grade 7 English/Language Arts Test	~	IAM		7	2024)	1	n/a	Percent 100% Count 1	04/09/2024	
	LAM Grade / English/Language Arts Test	~	I AM		6		1	n/a		04/03/2024	
±						2024) I AM (Spring	1 1	·	Count 1 Percent 100%		

Student Growth and Improvement Data

Fall 2023-Spring 2024 Growth in Math



Fall 2023-2024 Growth in Language Usage



Attendance

Attendance Rate 2023-2024: 94.43%

Student Enrollment Data October 2023 (204)

☑ APPROVE MEMBERSHIP COUNTS

				ME				MV	MA	VIRT	UALS	TOTALS			
Membership Per School Grade Level	01 Residential Enrollment	02 Transfers Out	03 Cash Transfers	04 State Obligations	05 Placements In	06 Dual Enrollment Student Count	FTE Dual Enrollment	10 Choice Memberships	20 Adult Memberships	FTE Adult Learner	Virtual "Y"	Virtual "N"	Total Enrollment	Excluded	Total Certified
						Springvi	ille Communi	ity Academy							
PK	0	0	0	0	0	0	0	0	0	0	0	0	22	22	0
KG	40	0	0	0	0	0	0	0	0	0	0	40	41	1	40
01	25	0	0	0	0	0	0	0	0	0	0	25	26	1	25
02	15	0	0	0	0	0	0	0	0	0	0	15	17	2	15
03	19	0	0	0	0	0	0	0	0	0	0	19	19	0	19
04	19	0	0	0	0	0	0	0	0	0	0	19	20	1	19
05	33	0	0	0	0	0	0	0	0	0	0	33	33	0	33
06	19	0	0	0	0	0	0	0	0	0	0	19	19	0	19
07	25	0	0	0	0	0	0	0	0	0	0	25	25	0	25
08	9	0	0	0	0	0	0	0	0	0	0	9	9	0	9
Totals	204	0	0	0	0	0	0	0	0	0	0	204	231	27	204

Student Enrollment Data February 2024 (202)

☑ APPROVE MEMBERSHIP COUNTS

				ME	能源 特性	45-244E		MV	MA .	9945h	VIRT	UALS	P	TOTALS	
Membership Per School Grade Level	01 Residential Enrollment	02 Transfers Out	03 Cash Transfers	04	05 Placements In	Dual Enrollment Student Count	FTE Dual Enrollment	16 Choice Memberships	20 Adult Memberships	FTE Adult Learner	Virtual "Y"	Virtual "N"	-Total Enrollment	Excluded	Total Certified
44.5		设定功	XXXXX		基础的	Springv	ille Communi	ty Academy		Home					經濟學
PK	0	0	0	0	0	0	0	0	0	0	0	C	25	25	0
KG	39	0	0	0	0	0	0	0	0	0	0	39	41	2	39
-01	25	0	0	0	0	0	0	0	0	0	0	25	27	2	25
02	14	0	0	0	0	0	0	0	0	0	0	14	18	4	14
03	20	0	0	0 .	0	0	0	0	0	0	0	20	21	1	20
04	19	0	0	0	0	0	0	0	0	0	0	19	21	2	19
05	32	0	. 0	0	0 .	0	, 0	0	0	o.	G	32	33 ·	. 1	32
06	19	0	0	0	0	0	0	0	0	0	0	19	20	1	19
07	25	0	a	0	0	0	0	0	0	-0	0	25	25	0 .	25
08	9	0	0	0	0	0	0	0	0	0	0	9	9	0	9
Totals	202	0	0	0	0	0	0	0	0	0	0	202	240	38	202

CFO Signature: Jayou Bavis ...

Superintendent Signature: Jayne Baris .

2023-2024 Student Enrollment - Additional Data

Category	Student Enrollment - 169
Number of Students Expelled	0
Number of Incidents involving SRO	1
Number of Students Restrained or Secluded	0

Authorizer Status Summary (SY 2023-2024)

Open and Operating = 2 (Springville Community Academy and Indiana Agriculture and Technology School)

Closed or having a charter that was not renewed=0

Authorizer's Decision-Making Body

Dr. Shelley Blunt, Provost, University of Southern Indiana Steve Bridges, Interim President, University of Southern Indiana

Springville Community Academy Board

- Dr. Kevin Smith, President
- Mr. Brandt Kimmel, Vice President
- Mr. Justin Spoonmore, Secretary
- Ms. Beth Feldman, Treasurer
- Mrs. Jennifer Phillips, Board Member
- Mr. Trent Osmon, Board Member
- Mr. Albert Cross, Board Member
- Mrs. Jayme Davis, Academy Administrator

Authorizer Best Practice Compliance

The University of Southern Indiana acknowledges the following organizations for their contribution in improving authorizing practices.

- National Association of Charter School Authorizers (NACSA)
- Indiana Department of Education Charter School Office
- Indiana State Board of Education
- Indiana Public Charter School Association
- School Works

Fees Collected

Over the 2023-24 School year the University of Southern Indiana collected a total of \$37,517.30 which was the 3% Authorizer fee.

Most Recent Audit of Authorized School Submitted Under <u>IC 5-11-1-9</u> Audit Report Linked Here