


Benefits Online!

- Employees enroll in USI Benefits online through the Benefitfocus Platform
 - It may take a week to get entered depending on the workload
 - The Benefitfocus Icon may appear in Eagle Apps before benefits are available in Benefitfocus; if it is clicked on before the benefits are available, there is an error message
 - Once the employee's enrollment information is available on Benefitfocus, they will get an email from <u>benefits@benefitfocus.com</u>
 - If after one week from hire date no email is received:
 - Check junk folder
 - Contact <u>benefits@usi.edu</u>
 - Please do not contact IT or start a ticket with IT



Benefits Platform

- Once you get your myUSI login information, login to https://my.USI.edu
- Find the Benefitfocus App within your Eagle Apps and click it – shown to the right in the pink box
- That will take you to the Benefits
 Platform



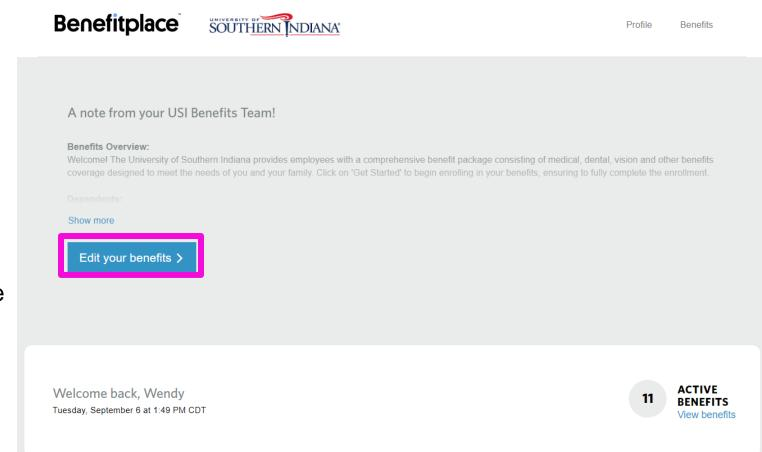


Benefits Platform

Once in the platform, click on get started to start your enrollment process.

You'll need to:

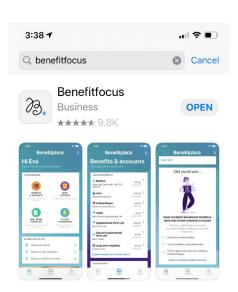
- Add dependents (if applicable)
- Add dependent documentation (if applicable)
- Enroll in benefits
- Add Beneficiaries
- Make sure to scroll all the way to the bottom of each page to save process.
- Review your benefits at the end to ensure you are properly enrolled



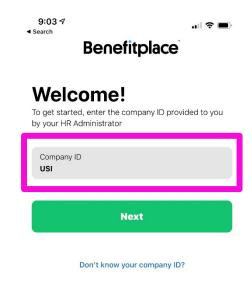


Benefits App

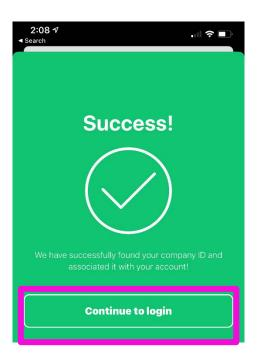
Find the app in the app store search for Benefitfocus or Benefitplace

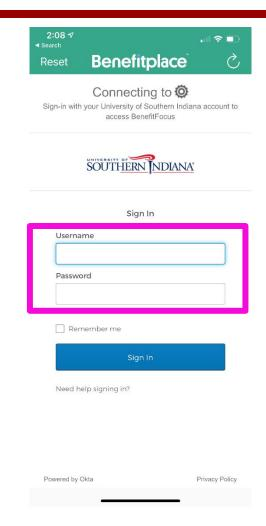


Use code **USI** for company ID



Click on continue, then use your MyUSI credentials to log-in!







Benefits App

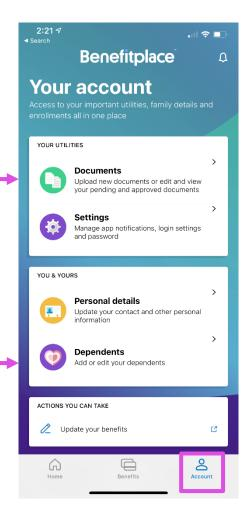
Make changes, upload documents or view current benefits!



Click on Benefits to see a list of your benefits and your premiums.



Click on
Profile and
you will find
the place to
upload
documents
for Qualifying
Life Events
or add
dependents.





Questions?

For individual appointments to discuss benefit questions call 812-464-1815 and ask for Stephanie or Wendy