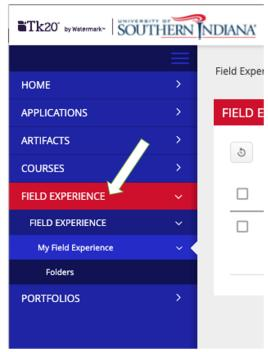


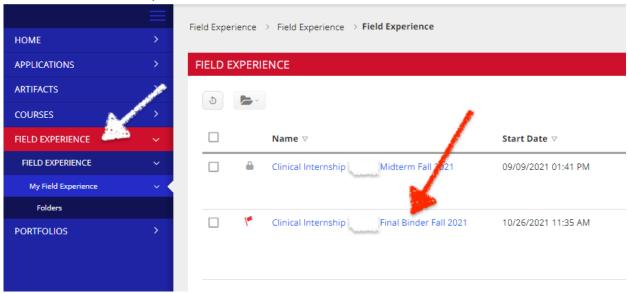


Instructions on How to Access the Final Binder

- 1. Log in to Tk20 from my.usi.edu
- 2. Click on "Field Experience" on the left-hand menu



3. Click on "Clinical Internship Final Binder EDUC (Course Number)" followed by the semester to access your Final Binder

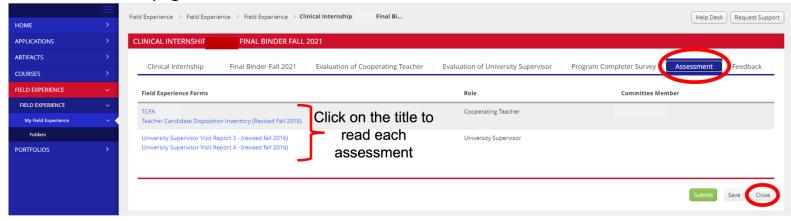






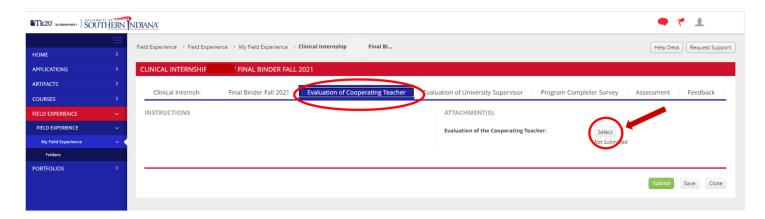
Instructions on How to Access Assessments from the Cooperating Teacher and the University Supervisor

- 1. Click on the "Assessment" tab within Field Experiences
 - a. You should see four assessments
 - i. TCFA All
 - ii. Teacher Candidate Disposition Inventory
 - iii. University Supervisor Visit Report 3
 - iv. University Supervisor Visit Report 4
 - b. Click on the title to view and read the four assessments
 - c. Once you are done reading, click on "Close" on the bottom right-hand corner of the page



Instructions on How to Complete Evaluation of Cooperating Teacher

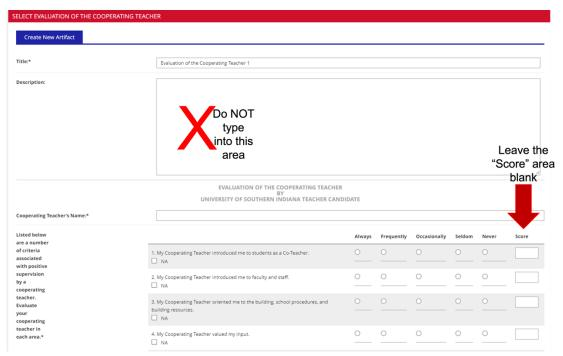
- 1. Click on the "Evaluation of Cooperating Teacher" within Field Experiences
- 2. Click "Select"







- 3. The Evaluation of Cooperating Teacher will open up
- 4. Complete the Evaluation
 - a. **DO NOT** type anything into the box labeled "Description"
 - b. Leave the "Score" area blank



- c. **DO NOT** attach anything to the "Attached Documents" section
- d. Once done, click " \mathbf{Add} " in the bottom right-hand corner of the screen



- 5. You will be directed back to the "Evaluation of Cooperating Teacher" tab
- 6. Click on "Submit" in the bottom right-hand corner of this screen

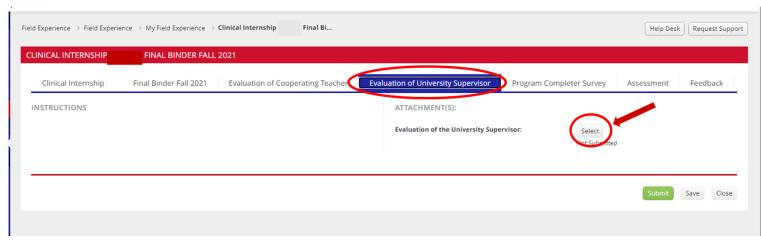




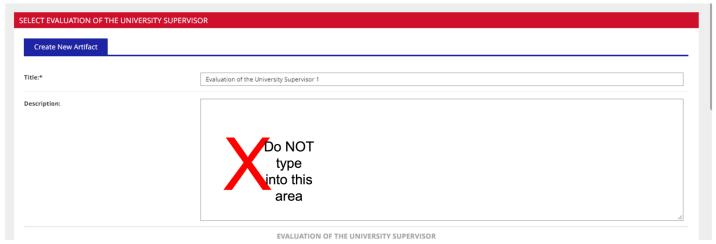


Instructions on How to Complete Evaluation of University Supervisor

- 1. Click on the "Evaluation of University Supervisor" within Field Experiences
- 2. Click "Select"



- 3. The Evaluation of University Supervisor will open up
- 4. Complete the Evaluation
 - a. DO NOT type anything into the box labeled "Description"



- b. Leave the "Score" area blank
- c. **DO NOT** attach anything to the "Attached Documents" section
- d. Once done, click "Add" in the bottom right-hand corner of the screen





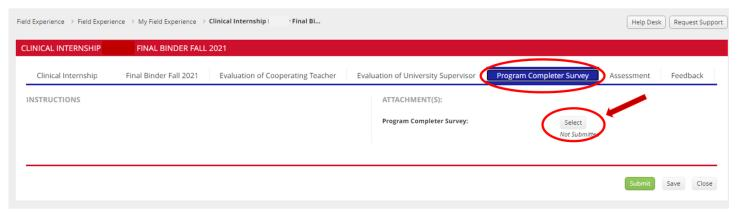


- 5. You will be directed back to the "Evaluation of University Supervisor" tab
- 6. Click on "Submit" in the bottom right-hand corner of this screen

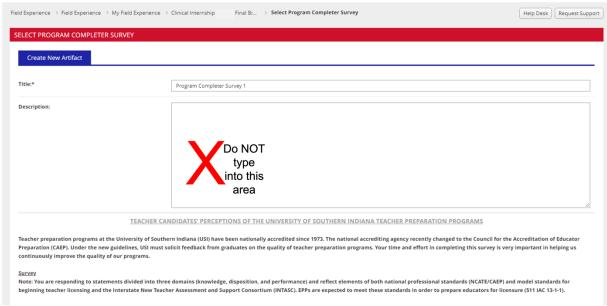


Instructions on How to Complete Program Completer Survey

- 1. Click on the "Candidate Completion Survey" formerly called "Program Completer Survey" within Field Experiences
- 2. Click "Select"



- 3. Complete the survey
 - a. DO NOT type anything into the box labeled "Description"







- b. On the far right, leave the "Score" section blank
- c. DO NOT attach anything to the "Attached Documents" section
- d. Once done, click "Add" in the bottom right-hand corner of the screen



- 4. You will be directed back to the "Candidate Completion Survey" formerly known as "Program Completer Survey" tab
- 5. Click on "Submit" in the bottom right-hand corner of this screen



If you have any questions about the Final Activities contact the Director of Clinical Internships, Mrs. Joyce Rietman at jrietman@usi.edu.

October 2022